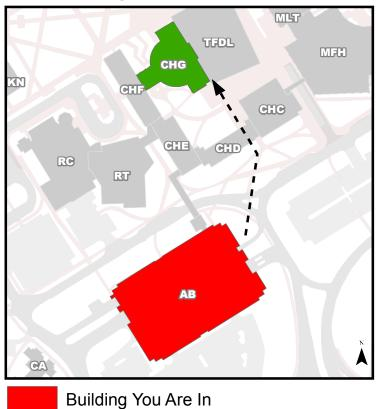


- A. Activate the **nearest** fire alarm pull station along exit path.
- B. Take coat and keys if immediately available.
- C. Evacuate building through the nearest exit. Use stairs, do not use elevators.
- D. Close all doors along your exit route.
- E. Move away from the building & proceed to Assembly Point.

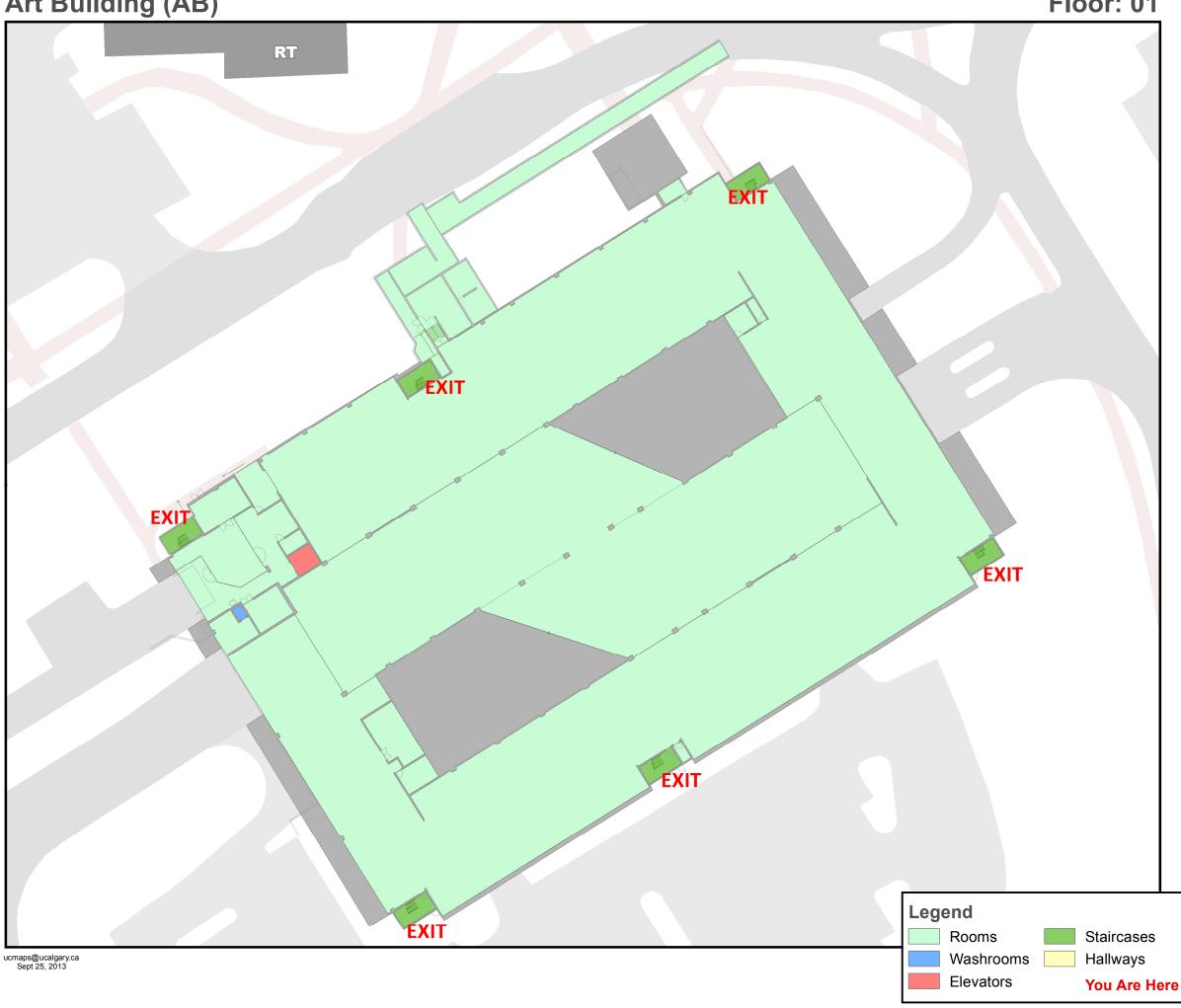
If you have information regarding the emergency call Campus Security at 403-220-5333 from a safe location.

Evacuation Assembly Point Craigie Hall G (CHG) (University Theatre)



Assembly Point During an Emergency

Art Building (AB)



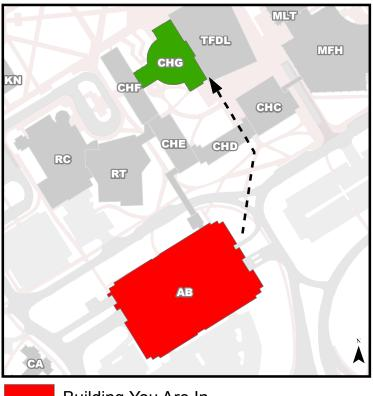
Floor: 01



- A. Activate the **nearest** fire alarm pull station along exit path.
- B. Take coat and keys if immediately available.
- C. Evacuate building through the nearest exit. Use stairs, do not use elevators.
- D. Close all doors along your exit route.
- E. Move away from the building & proceed to Assembly Point.

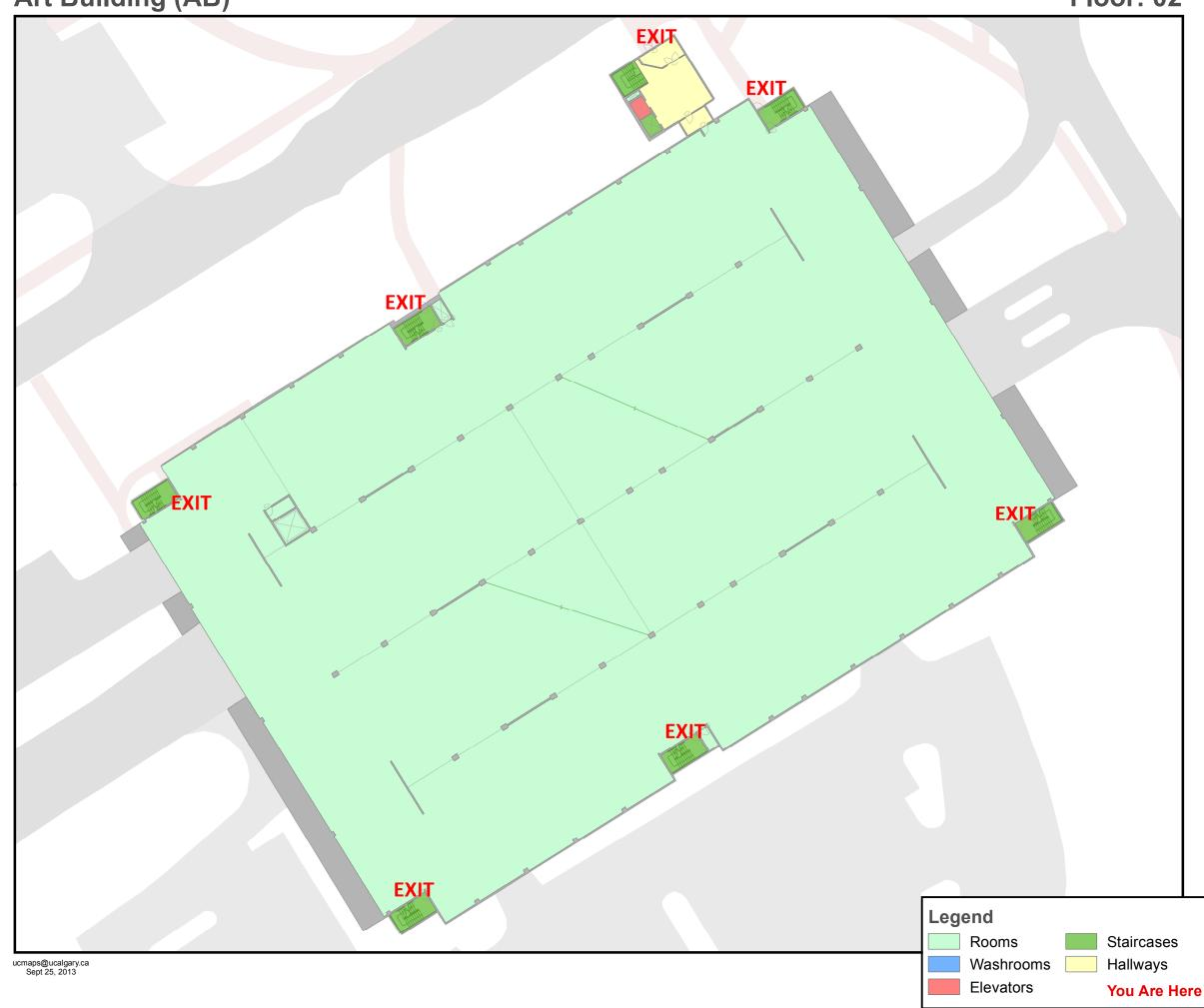
If you have information regarding the emergency call Campus Security at 403-220-5333 from a safe location.

Evacuation Assembly Point Craigie Hall G (CHG) (University Theatre)



Building You Are In Assembly Point During an Emergency

Art Building (AB)



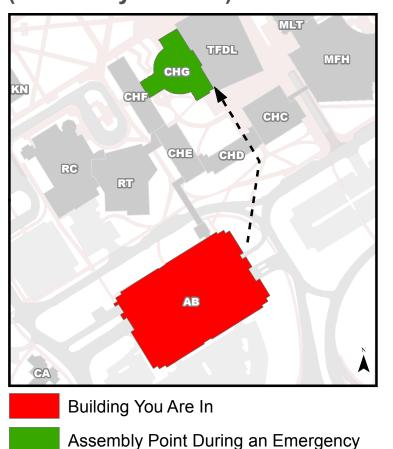
Floor: 02

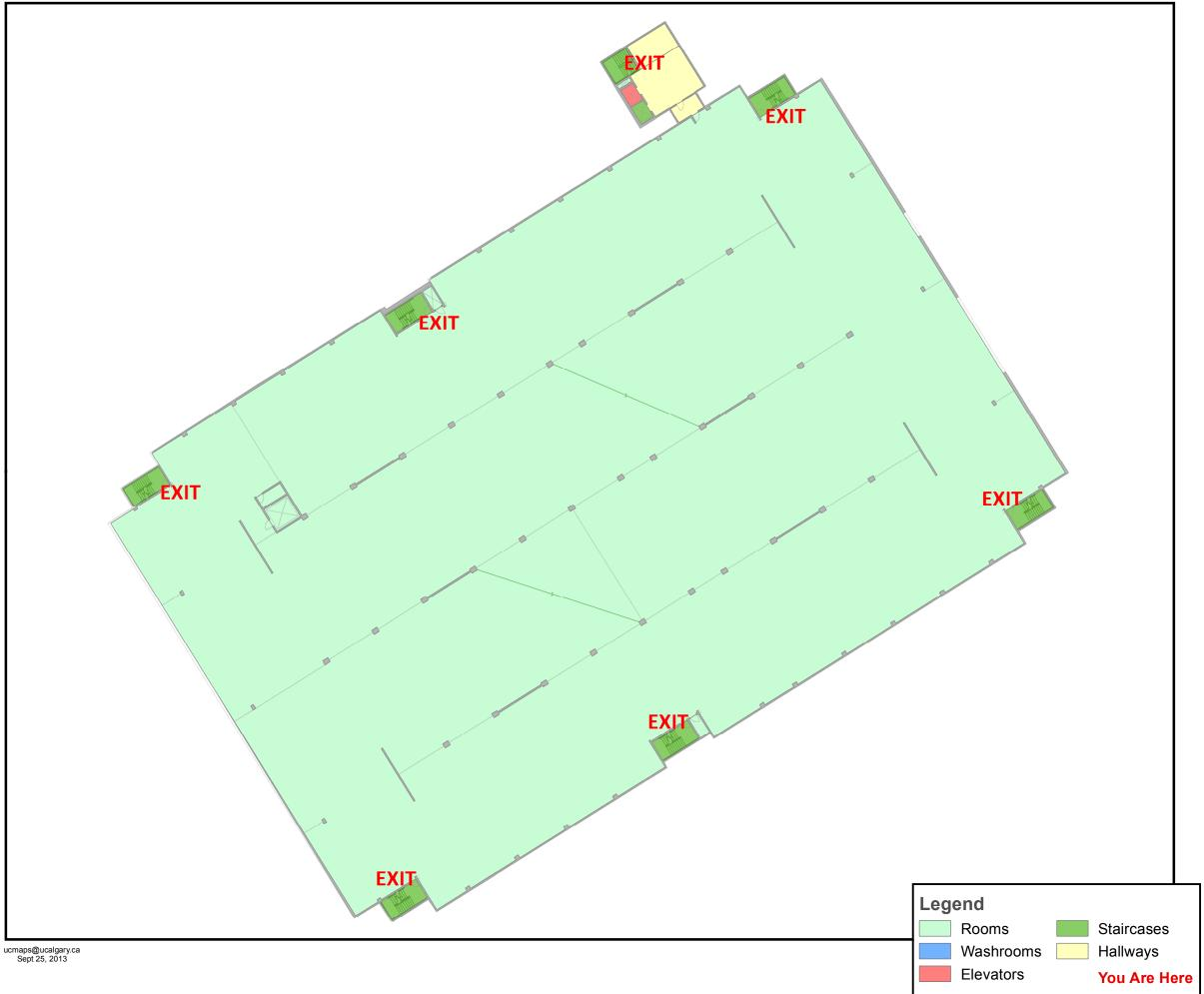


- A. Activate the **nearest** fire alarm pull station along exit path.
- B. Take coat and keys if immediately available.
- C. Evacuate building through the nearest exit. **Use stairs, do not use elevators.**
- D. Close all doors along your exit route.
- E. Move away from the building & proceed to Assembly Point.

If you have information regarding the emergency call Campus Security at **403-220-5333** from a safe location.

Evacuation Assembly Point Craigie Hall G (CHG) (University Theatre)



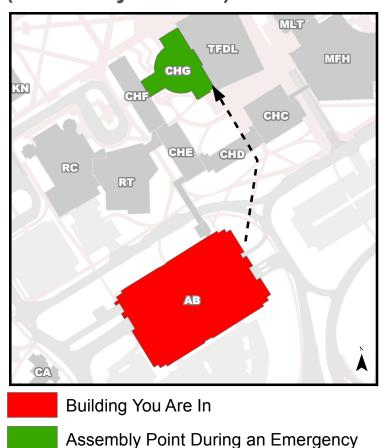




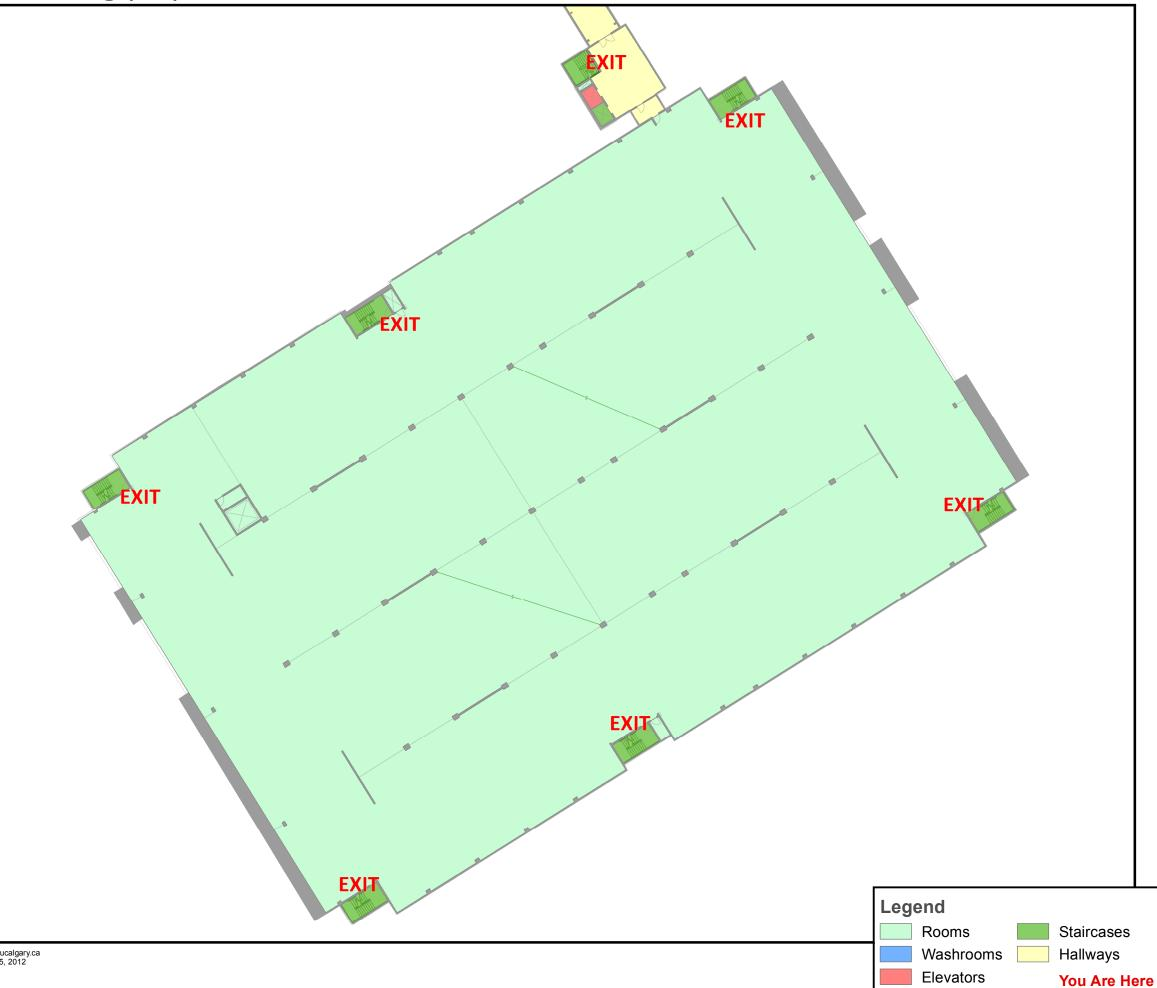
- A. Activate the **nearest** fire alarm pull station along exit path.
- B. Take coat and keys if immediately available.
- C. Evacuate building through the nearest exit. Use stairs, do not use elevators.
- D. Close all doors along your exit route.
- E. Move away from the building & proceed to Assembly Point.

If you have information regarding the emergency call Campus Security at 403-220-5333 from a safe location.

Evacuation Assembly Point Craigie Hall G (CHG) (University Theatre)



Art Building (AB)



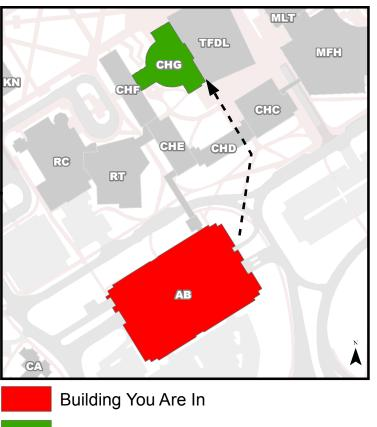
ucmaps@ucalgary.ca Dec 15, 2012



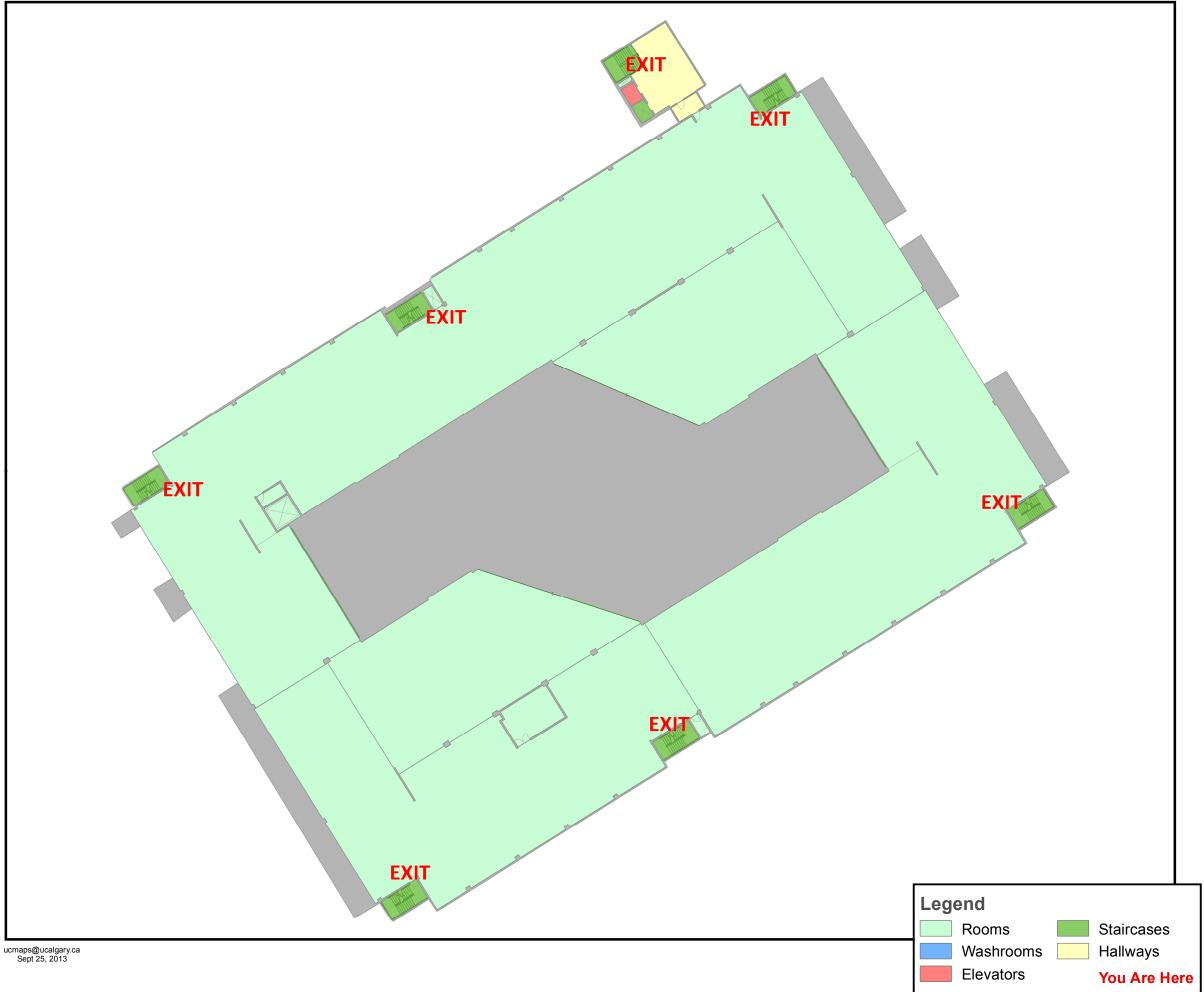
- A. Activate the **nearest** fire alarm pull station along exit path.
- B. Take coat and keys if immediately available.
- C. Evacuate building through the nearest exit. **Use stairs, do not use elevators.**
- D. Close all doors along your exit route.
- E. Move away from the building & proceed to Assembly Point.

If you have information regarding the emergency call Campus Security at **403-220-5333** from a safe location.

Evacuation Assembly Point Craigie Hall G (CHG) (University Theatre)



Assembly Point During an Emergency

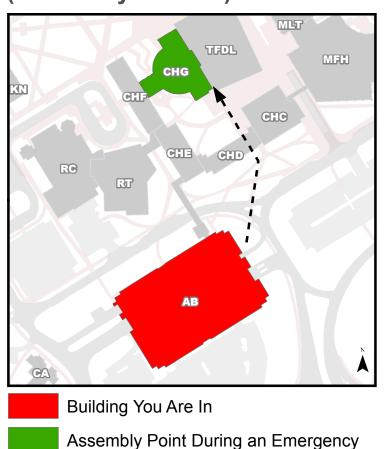




- A. Activate the **nearest** fire alarm pull station along exit path.
- B. Take coat and keys if immediately available.
- C. Evacuate building through the nearest exit. **Use stairs, do not use elevators.**
- D. Close all doors along your exit route.
- E. Move away from the building & proceed to Assembly Point.

If you have information regarding the emergency call Campus Security at **403-220-5333** from a safe location.

Evacuation Assembly Point Craigie Hall G (CHG) (University Theatre)



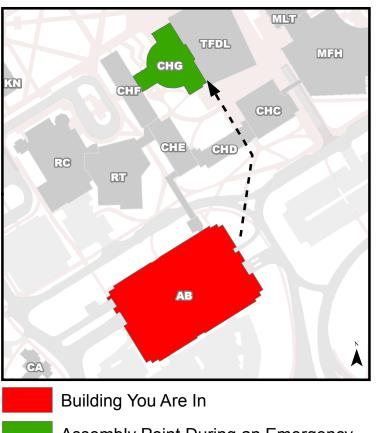




- A. Activate the **nearest** fire alarm pull station along exit path.
- B. Take coat and keys if immediately available.
- C. Evacuate building through the nearest exit. **Use stairs, do not use elevators.**
- D. Close all doors along your exit route.
- E. Move away from the building & proceed to Assembly Point.

If you have information regarding the emergency call Campus Security at **403-220-5333** from a safe location.

Evacuation Assembly Point Craigie Hall G (CHG) (University Theatre)



Assembly Point During an Emergency

