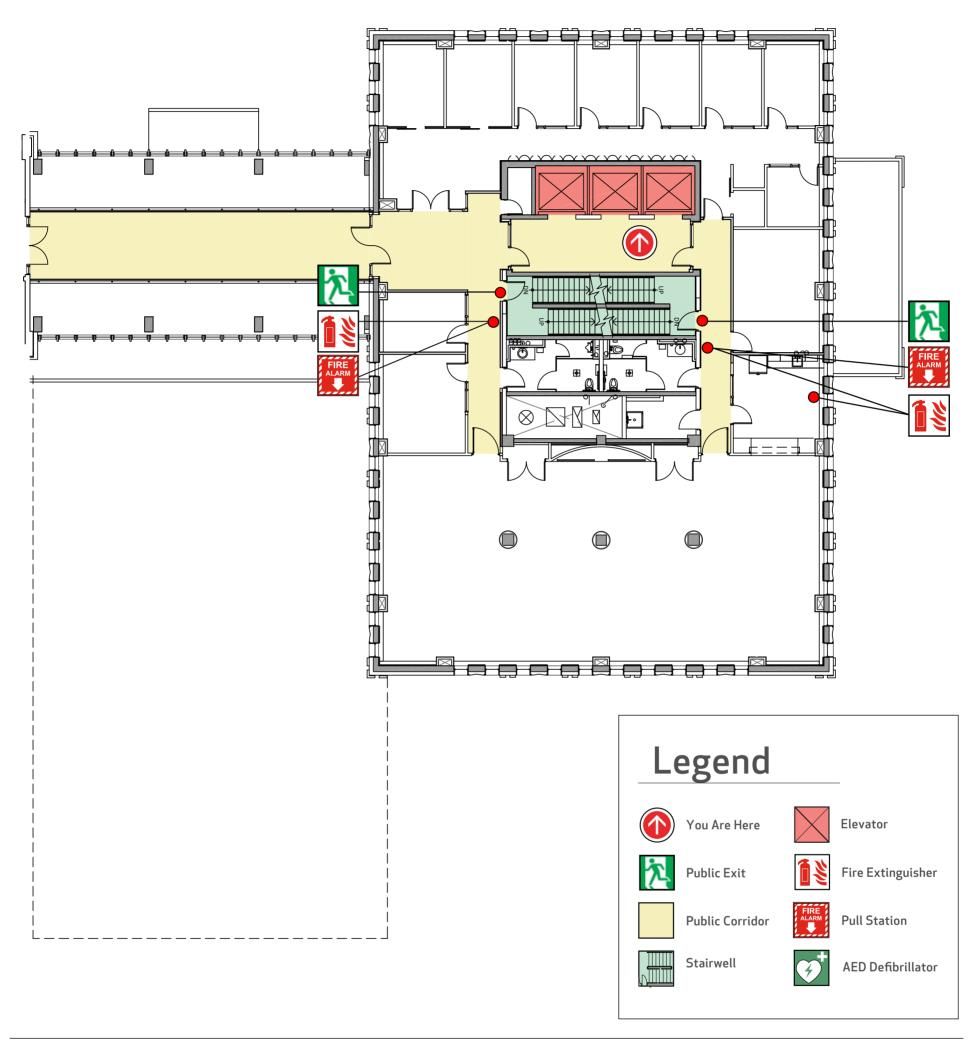


Emergency Evacuation Map

Education Tower - Level 3



Emergency Evacuation Procedures

- Activate the NEAREST FIRE ALARM PULL STATION, located along exit path.
- Take coat and keys if immediately available.
- Evacuate building through the nearest exit. Use stairs - DO NOT USE ELEVATORS.
- Close all doors along your exit route.

- If directed by wardens, follow their instructions.
- Move away from the building and proceed to the Assembly Point.
- If you have information regarding the emergency call Campus Security at 403-220-5333 from a safe location.

Assembly Point

Scurfield Hall (SH)

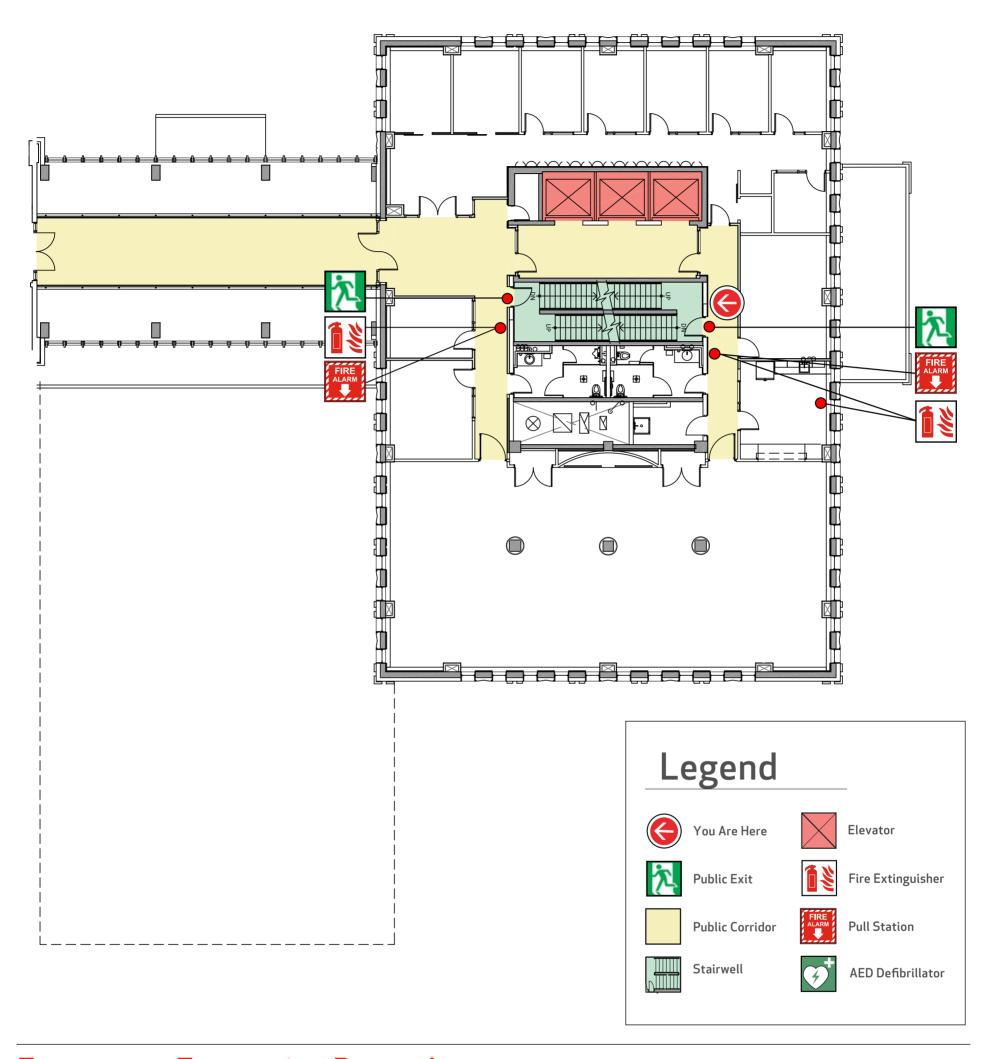


Date: August 2023



Emergency Evacuation Map

Education Tower - Level 3



Emergency Evacuation Procedures

- Activate the NEAREST FIRE ALARM PULL STATION, located along exit path.
- Take coat and keys if immediately available.
- Evacuate building through the nearest exit. Use stairs - DO NOT USE ELEVATORS.
- Close all doors along your exit route.

- If directed by wardens, follow their instructions.
- Move away from the building and proceed to the Assembly Point.
- If you have information regarding the emergency call Campus Security at 403-220-5333 from a safe location.

Assembly Point

Scurfield Hall (SH)

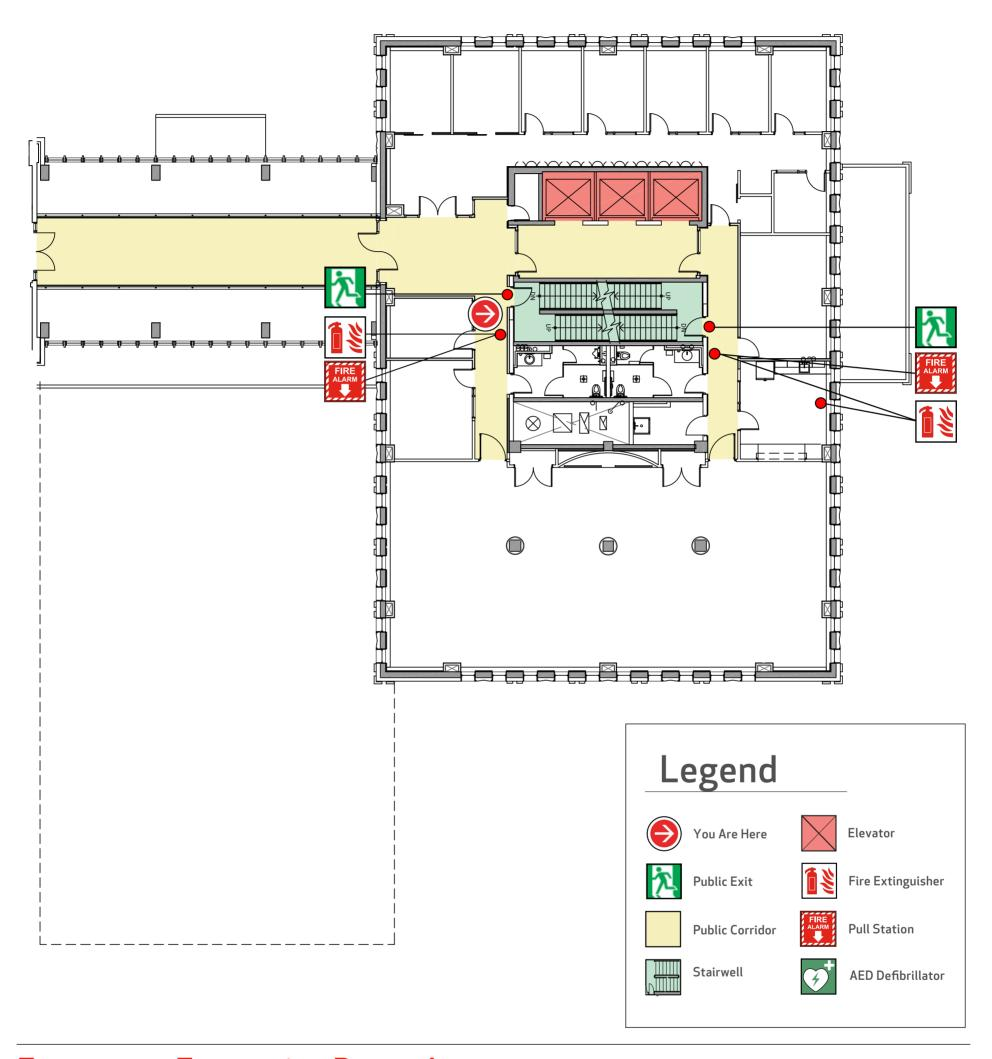


Date: August 2023



Emergency Evacuation Map

Education Tower - Level 3



Emergency Evacuation Procedures

- Activate the NEAREST FIRE ALARM PULL STATION, located along exit path.
- Take coat and keys if immediately available.
- Evacuate building through the nearest exit. Use stairs - DO NOT USE ELEVATORS.
- Close all doors along your exit route.

- If directed by wardens, follow their instructions.
- Move away from the building and proceed to the Assembly Point.
- If you have information regarding the emergency call Campus Security at 403-220-5333 from a safe location.

Assembly Point

Scurfield Hall (SH)



Date: August 2023