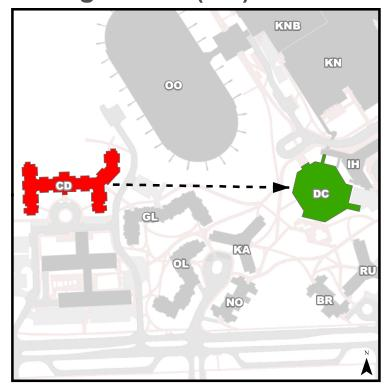


- A. Activate the **nearest** fire alarm pull station along exit path.
- B. Take coat and keys if immediately available.
- C. Evacuate building through the nearest exit. **Use stairs, do not use elevators.**
- D. Close all doors along your exit route.
- E. Move away from the building & proceed to Assembly Point.

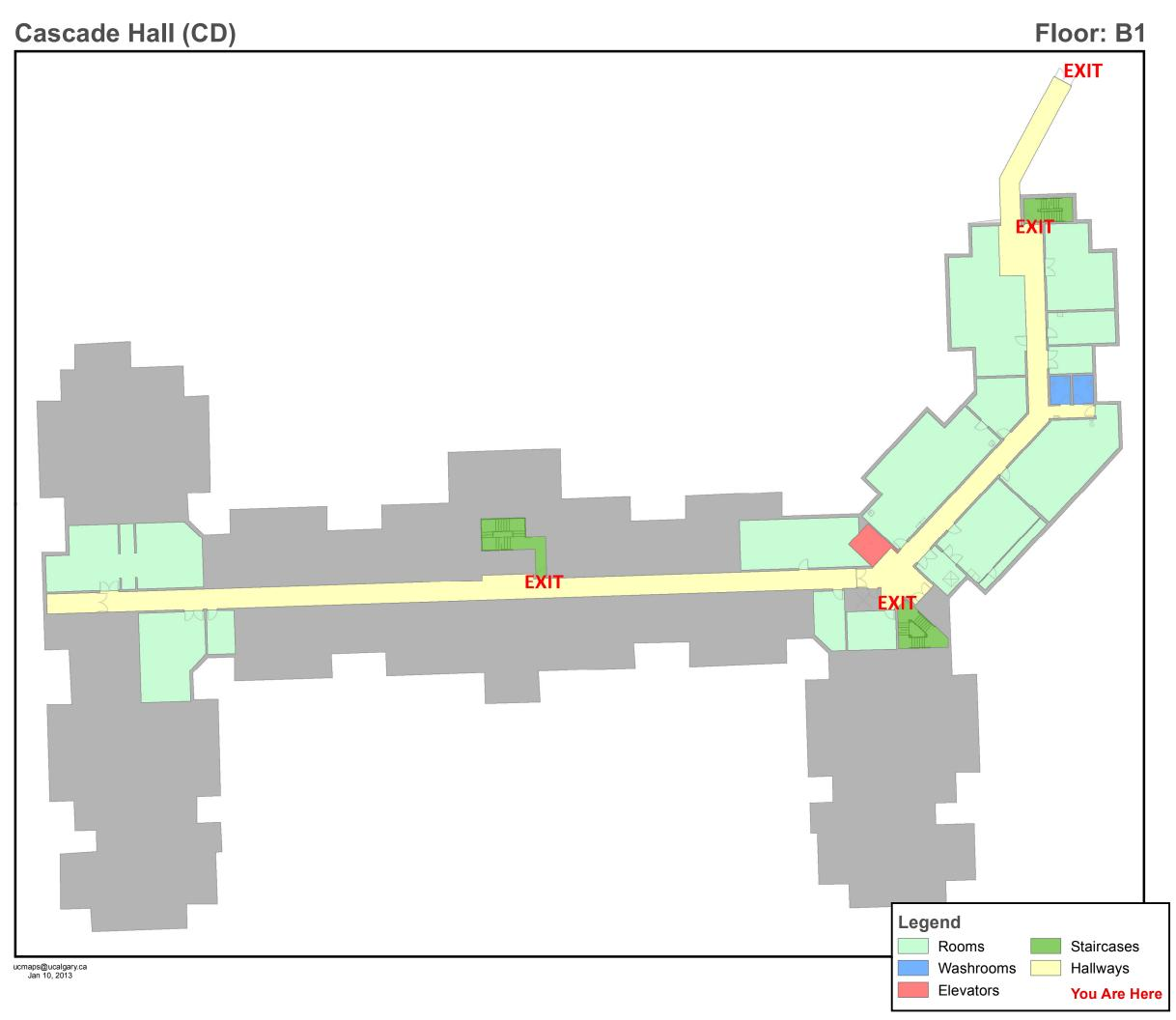
If you have information regarding the emergency call Campus Security at **403-220-5333** from a safe location.

### **Evacuation Assembly Point Dining Centre (DC)**



Building You Are In

Assembly Point During an Emergency

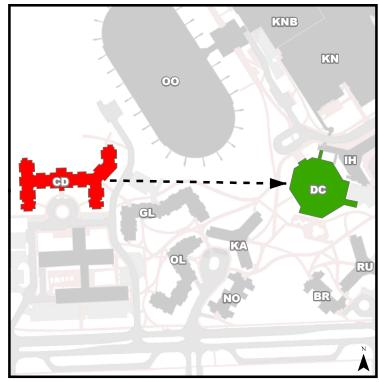




- A. Activate the **nearest** fire alarm pull station along exit path.
- B. Take coat and keys if immediately available.
- C. Evacuate building through the nearest exit. **Use stairs, do not use elevators.**
- D. Close all doors along your exit route.
- E. Move away from the building & proceed to Assembly Point.

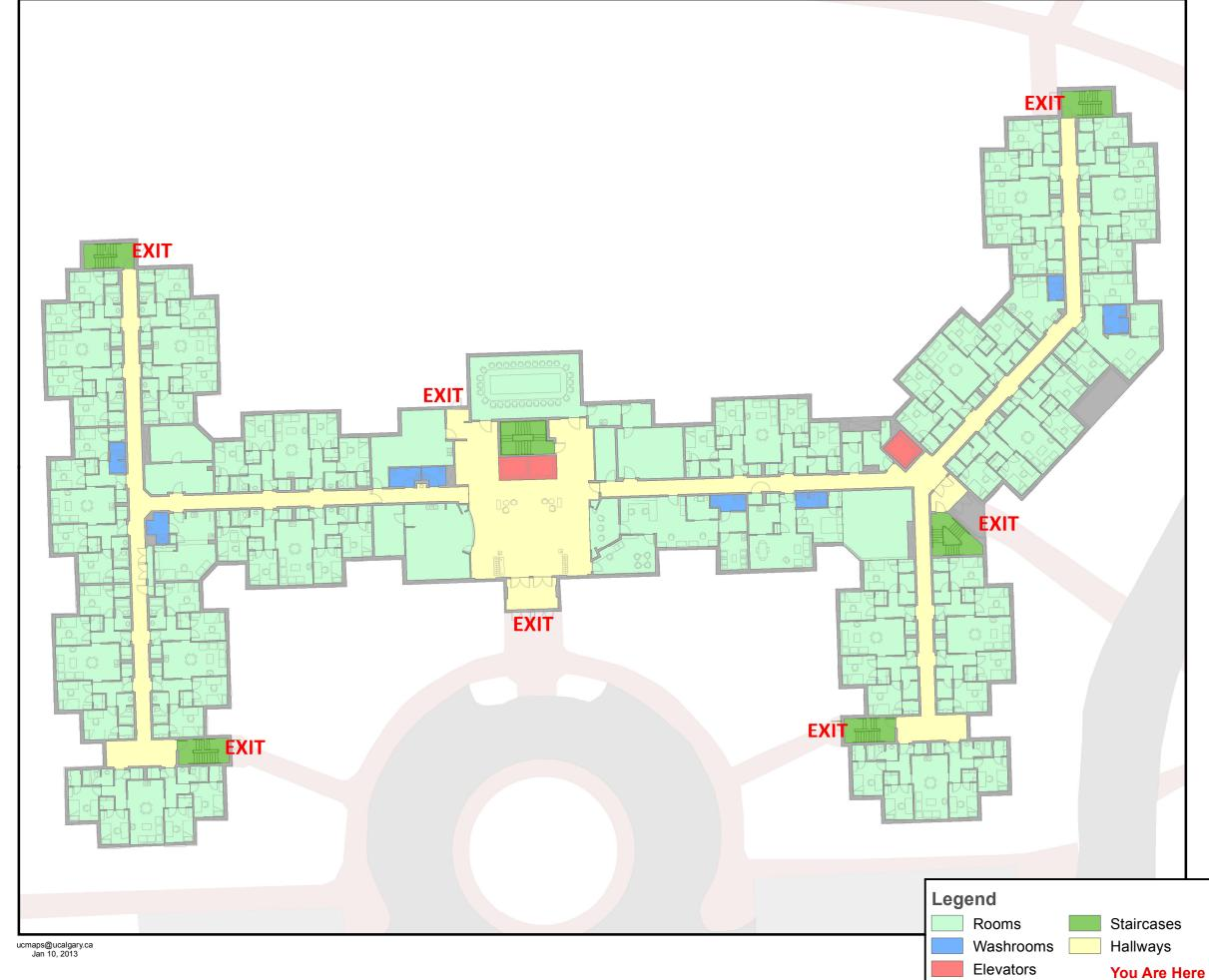
If you have information regarding the emergency call Campus Security at **403-220-5333** from a safe location.

## **Evacuation Assembly Point Dining Centre (DC)**



Building You Are In

Assembly Point During an Emergency






- A. Activate the **nearest** fire alarm pull station along exit path.
- B. Take coat and keys if immediately available.
- C. Evacuate building through the nearest exit. **Use stairs, do not use elevators.**
- D. Close all doors along your exit route.
- E. Move away from the building & proceed to Assembly Point.

If you have information regarding the emergency call Campus Security at **403-220-5333** from a safe location.

### **Evacuation Assembly Point Dining Centre (DC)**



Building You Are In

Assembly Point During an Emergency

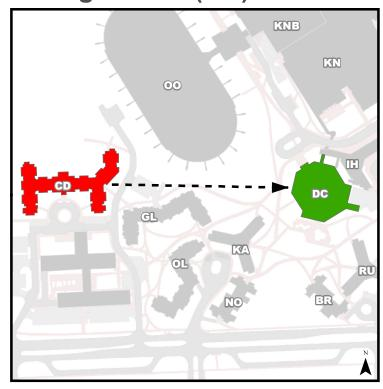




- A. Activate the **nearest** fire alarm pull station along exit path.
- B. Take coat and keys if immediately available.
- C. Evacuate building through the nearest exit. **Use stairs, do not use elevators.**
- D. Close all doors along your exit route.
- E. Move away from the building & proceed to Assembly Point.

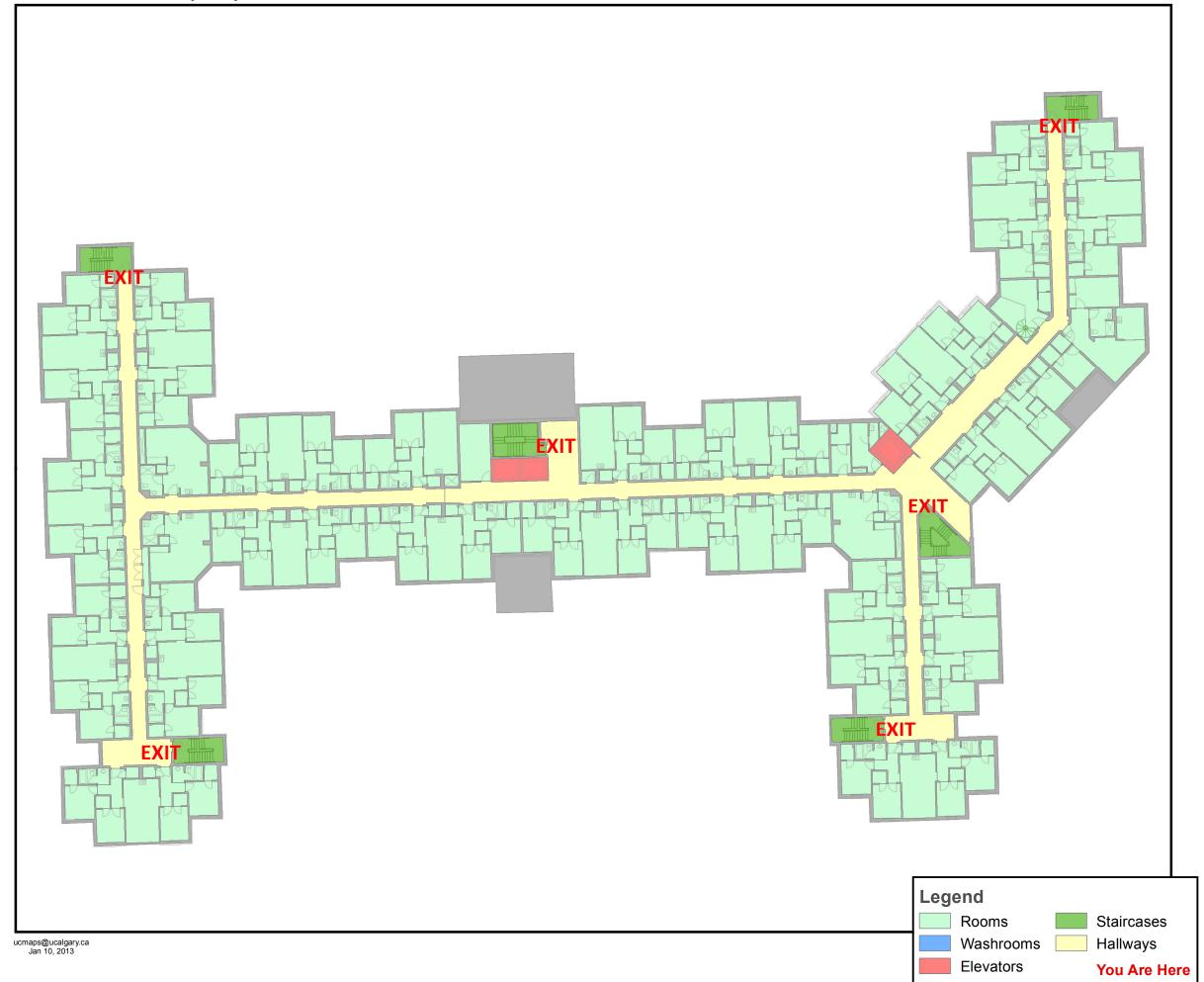
If you have information regarding the emergency call Campus Security at **403-220-5333** from a safe location.

### **Evacuation Assembly Point Dining Centre (DC)**



Building You Are In

Assembly Point During an Emergency

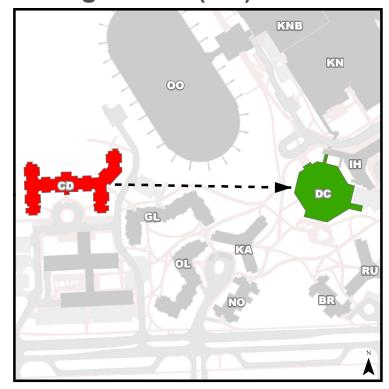




- A. Activate the **nearest** fire alarm pull station along exit path.
- B. Take coat and keys if immediately available.
- C. Evacuate building through the nearest exit. **Use stairs, do not use elevators.**
- D. Close all doors along your exit route.
- E. Move away from the building & proceed to Assembly Point.

If you have information regarding the emergency call Campus Security at **403-220-5333** from a safe location.

# **Evacuation Assembly Point Dining Centre (DC)**



Building You Are In

Assembly Point During an Emergency

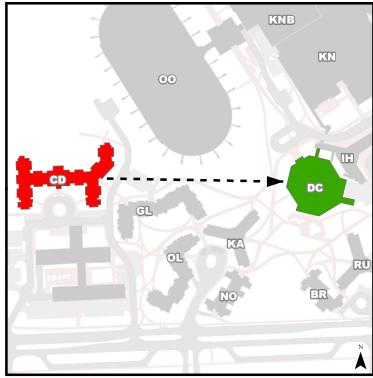




- A. Activate the **nearest** fire alarm pull station along exit path.
- B. Take coat and keys if immediately available.
- C. Evacuate building through the nearest exit. **Use stairs, do not use elevators.**
- D. Close all doors along your exit route.
- E. Move away from the building & proceed to Assembly Point.

If you have information regarding the emergency call Campus Security at **403-220-5333** from a safe location.

### **Evacuation Assembly Point Dining Centre (DC)**



Building You Are In

Assembly Point During an Emergency

