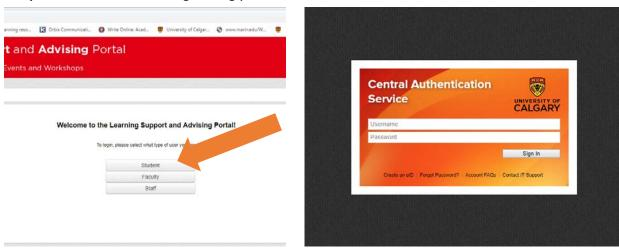
Registering for an event at the Student Success Centre

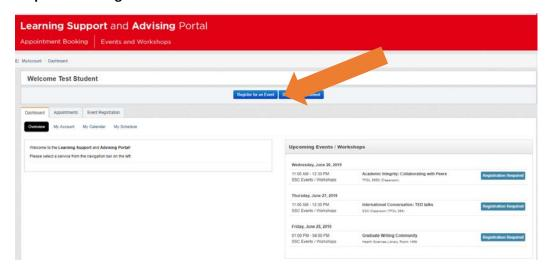
Step 1: Go to www.ucalgary.ca/ssc and select the **Book an appointment** button.



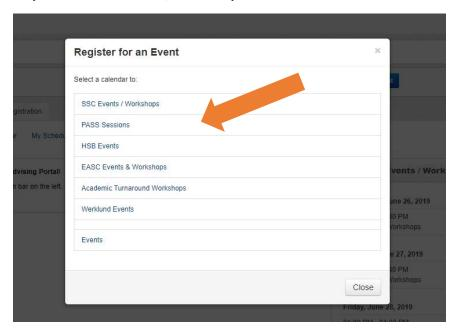
Step 2: Select Student and login using your UCID.




Step 3: Select Register for an Event



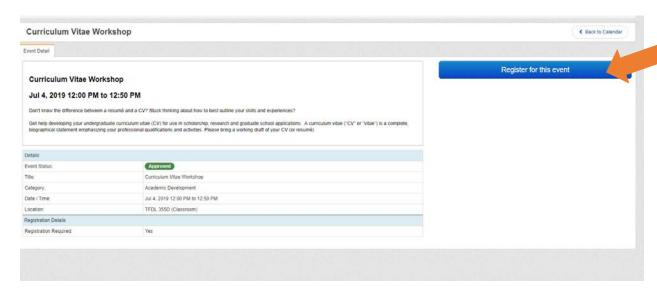
Step 4: Select SSC Events / Workshops



Step 5: Select the workshop you would like to register in.



Step 6: Select Register for this event



Need to cancel your registration?

